

JISO ILUMINACIÓN LAUNCH. FRANKFURT FAIR

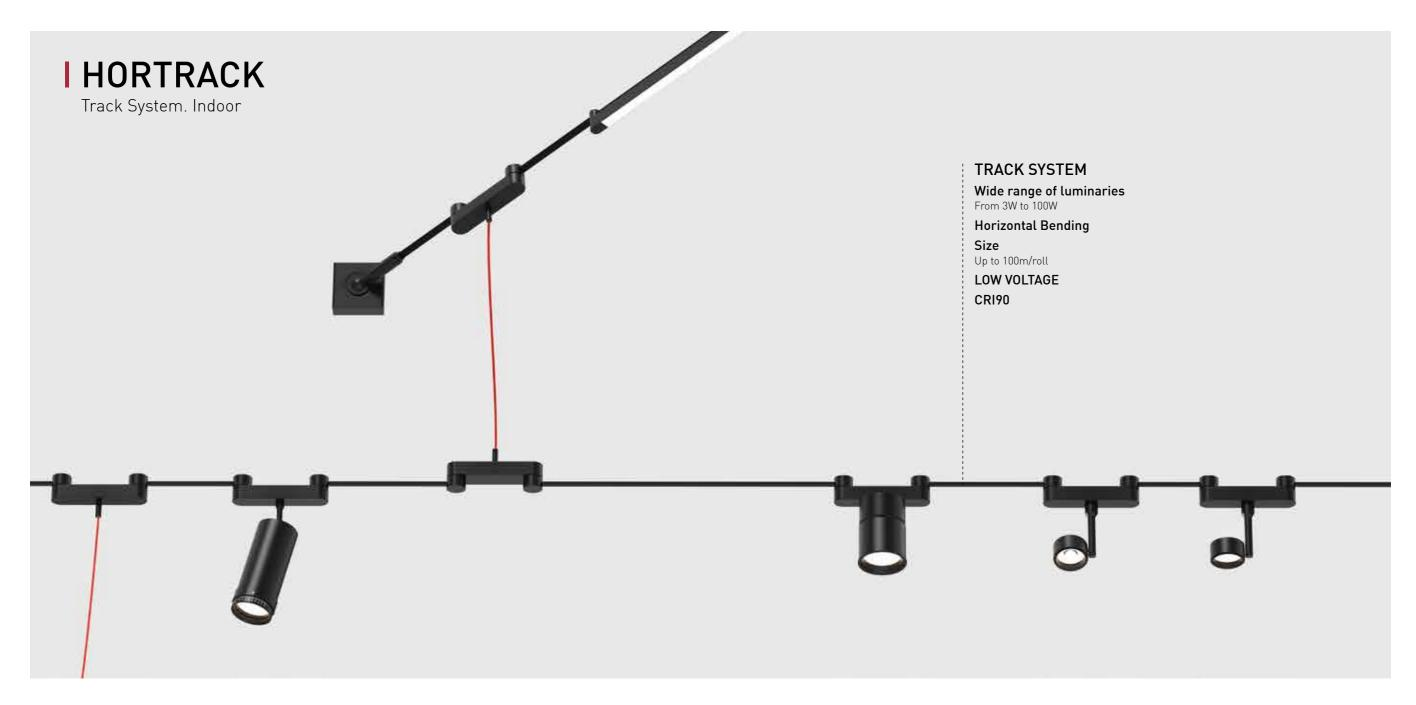




We have launched a new catalogue, a new website and new products that reflect our commitment to innovation, design and energy efficiency. Our aim is to offer lighting solutions In this new document, we present the new products that we will be adding to our extensive catalogue of indoor, outdoor and industrial products in 2024. You can also consult all the technical information of all our luminaires on our website. We look forward to continuing to illuminate your life with our















I Interchangeable optics to suit different applications without tool



I CCT (2700K-3350K-4000K)
You can adjust the tone of the light according to the user's preferences or needs from warm

to cool light creating different

atmospheres and sensations.



I Quick Connection

A new way to connect two lengths, in only 5 seconds and without tools you can join two luminaires without light leakage.



l Sensor

Control the switching on/off of your luminaire based on the detection of movement. These types of sensors are used to save energy, improve security and create intelligent environments.



I Wall

Thanks to its installation accessory you can attach the luminaire to the wall creating interesting light and shadow affects.



I Up lighting

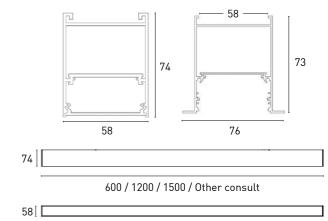
Modular up lighting that can be easily added to the profile at the time of installation.

I CRAWS

Linear Systems. Indoor







Linear is one of the most important families in our catalogue. The Craws model with cover provides general illumination, while the Louver F variant provides excellent task lighting. The size of the luminaire ensures a minimalist and unobtrusive appearance. Its versatility is demonstrated by its use in homes, offices and shops. In addition to the standard version there are also different system solutions that can be adapted to specific projects. It is available in black and white finishing.

Optional Color

White & Black

Size

600/1200/1500/Other consult

Installation

Surface, Recessed & Pendant


Optional Driver

ON/OFF, 1-10V, DALI



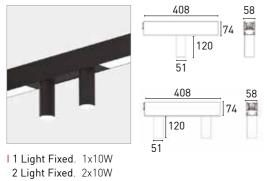


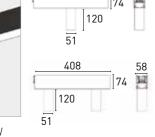




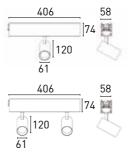








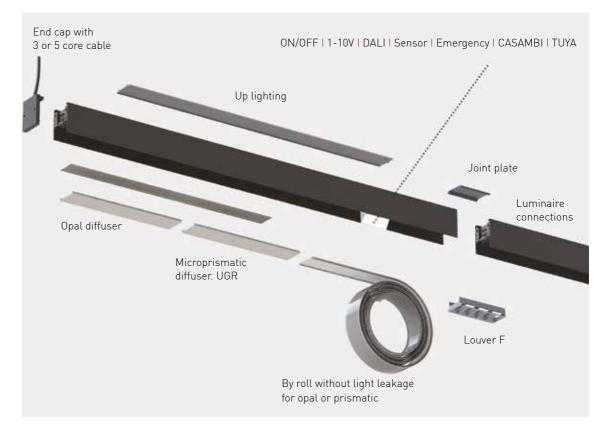




l 1 Light Adjustable. 1x10W 2 Light Adjustable. 2x10W

Option

Control	Mounting	Size	Optics	Light out	Eftiency	Color
ON/OFF	Suspension	578mm 20W	Opal No UGR	Downfard	110LPW	White RAL 9003
DALI	Į.			П	130LPW	
1-10V	Surface	1138mm		\perp		
TUYA	mounted	40W	Microrismátic	Up & Down		Black RAL 9005
CASAMBI	A 21/3		UGR	$\overline{\Box}$		NAE 7003
SENSOR	Track Adap-	1418mm 50W		\perp		
EMERGENCY	ter					Other
		Others	Louver F UGR			
	Wall mounted		100			
			113333333			
	9					
	Side pass KIT					







I CREEPER

Magnetic. Indoor





Creeper is a luminaire where the art of balance and flexibility are fundamental. Its 360° cylindrical design provides homogeneous, soft and dot-free illumination. As if it were a ribbon, Creeper makes its way through spaces, creating a captivating composition that attracts the eye and enhances the ambience. Specially designed for decorative lighting.

Color T.a 2700K, 3000K, 4000K

Power

19W, 28W

Dimension

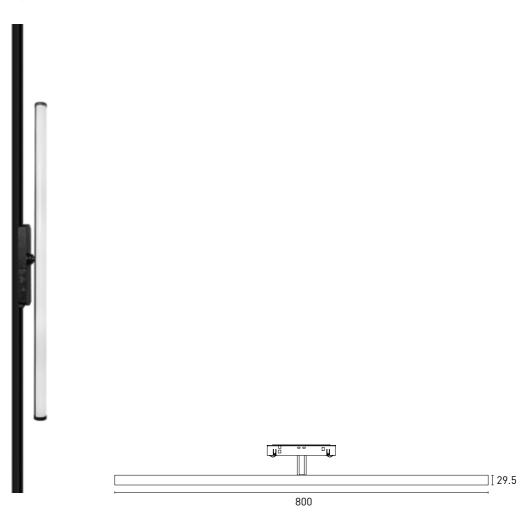
1000, 1500, 2000. Tube **Ø**20





I FLUKI

Magnetic. Indoor



Fluki is a luminaire with an innovative and functional design, with a rotation system that allows the light to be directed according to need. Its light is soft and warm, ideal for creating cosy and comfortable environments. The sophisticated linear lighting is perfect for enhancing entrance areas, corridors or rest areas. Elegant lighting compositions can be created.

Color T.a

3000K

Power 20W

Rotation

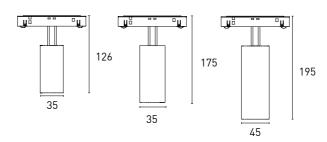
155°











Akly M is a versatile and functional luminaire, an aesthetic and minimalist solution for any environment. With it, you can offer freedom of design and the possibility of creating unique spaces thanks to creative compositions. You can choose between subtle or direct lighting, depending on your needs and preferences. Akly M is ideal for interior design, architecture, decoration and art projects, as it combines functionality, beauty and originality.

Color

White & Black


Power

5W, 8W, 10 W

Optional Optical 15°, 24°, 36°

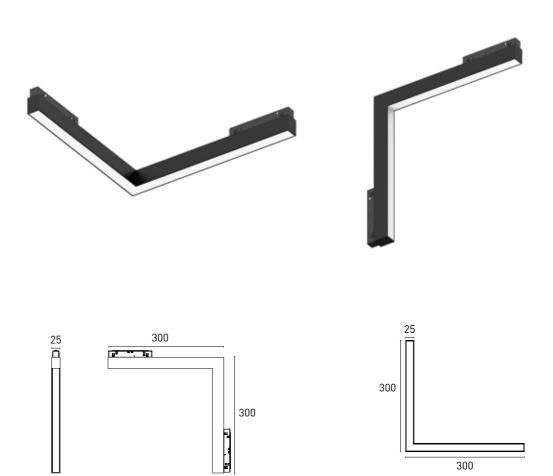
CRI 90





I MILKY L&P

Magnetic. Indoor



Milky L and Milky P are an innovative solution for creating unique and personalised atmospheres. Their magnetic system allows the corner luminaires, which belong to the Caterpillar collection, to be easily attached and can be combined with other luminaires, both in their vertical and horizontal versions. In this way, creative and original lighting compositions can be created, adapted to each space and need. The corner luminaires emit a linear and uniform light, which is projected onto walls and ceilings, creating effects of volume and depth. Milky P and Milky L are ideal for interior design, architecture and design projects.

Color

White & Black

Power 20W

Optional Optical

105

25



I AKLY MP

Magnetic. Indoor

Accessories for the Turtle lamp in its magnetic version that adapt to different styles and atmospheres. Transform your Turtle lamp into an unique and original piece, reflecting your personality and taste. The accessories are easily installed on the Turtle lamps and give them a different look. Tube allows you to focus the light of our Turtle lamp, creating a more intense and cosy effect; It can also be combined with Plate to personalise the design of the luminaire and adapt it to different environments. Bowl provides soft and cosy lighting. Plate projects a direct and functional light. Cone generates a focused and elegant light. With these accessories you can create different and modern spaces.

Color

White & Black

Power

10W

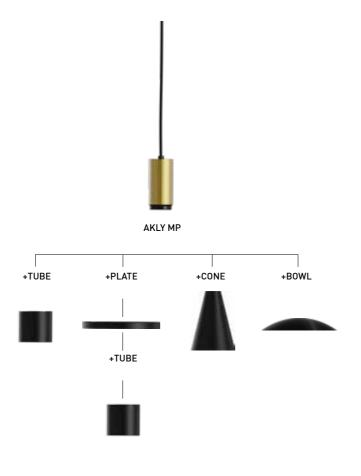
Color T.a 3000K

Optional Optical

Oþ

CRI 90







I SURMAG. Trac Magnetic. Surface



I PENMAG. Trac Magnetic. Surface&Pendant

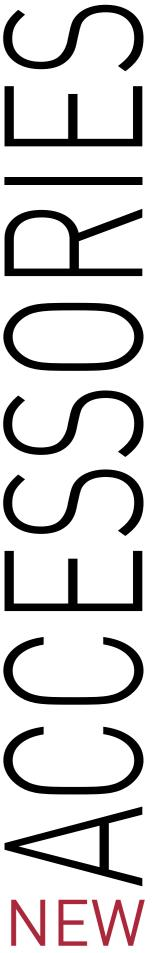


ITRIMAG. Trac Magnetic. Trimless




I RECMAG. Trac Magnetic. Recessed









I LED COB

Our collection of COB LED strips has been extended with two new power options: 4W and 8W. These models are available in IP20 and IP65 with dust and water protection. Thus, all our COB LED strips now offer this advantage, as all our models are also available in IP65. They are ideal for illuminating indoor and outdoor spaces with uniform, high-quality light.





I 230V Strip

The new mains-direct LED strip is the ideal solution for projects that require simple installation over long distances. As no transformer is required, compatibility and overheating problems are avoided. In addition, it provides uniform and high quality illumination.



I Flexible for Signage

For creative illumination of signs we present our new flexible LED strip that adapts to any surface. This LED strip has the advantage of being able to create original and personalised designs on ceilings and walls, giving a touch of distinction to any space. The flexible LED strip is easy to install and has a long durability and low energy consumption.






I All options IP65

We are expanding our range of IP65 LED strips. You can find all our IP20 LED strips in IP65, ideal for lighting any space, from indoors to outdoors, with quality and efficiency. We have different options of colours, intensities and effects to adapt to the requirements of each project.





I Neon LED. Noun

Introducing Noun, the new neon collection. Four new models with innovative designs, with which to create unique and personalised atmospheres. The flexible strips adapt to any surface and can be placed vertically or horizontally. In addition, the new cylindrical neon models offer a 360° surround illumination without interruptions. Discover Noun's possibilities for creative lighting.





I News Heat dissipator

We have expanded our new line of heat sinks, which complement the family. These heat sinks have the function of embellishing and personalising different environments with a touch of creativity. They also help to preserve the performance of our LED strips. We have a variety of models that can be installed on walls, ceilings, pendants or skirting boards, according to the preferences of each customer.






29



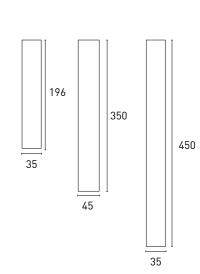
ITUBULE



I ARCEUS

Tubule. Indoor





The Arceus model is inspired by the shape of a tube, with three size and colour variants. Its panelled structure gives it an elegant and sophisticated look. With this model you can create original combinations that enhance the character of any environment.

Color T.a 3000K, 4000K

Power

8W, 12W

Color

White, Black, Antique

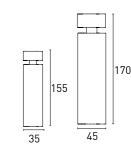




I AKLY S

Tubule. Indoor





Akly S is a luminaire with an elegant and simple design that adapts to any type of residential or commercial environment. Its adjustable head allows the light to be focused on the desired point, highlighting the products on display with clarity and sharpness. Akly S offers two power levels to suit the needs of any space, from small shop windows to large showrooms. Its high light output and low energy consumption make it an optimal solution for stylish and efficient lighting.

Color T.a

3000K, 4000K

Power

5W, 10W


Optional Optical

15°, 24°, 36°, Zoom 15°-36°

CRI 90

35





I TURTLE P

Tubule. Indoor

The accessories of the Tubule collection are ideal complements for Turtle lamps, which adapt to different styles and atmospheres. With these accessories, you can transform your Turtle lamp into a unique and original piece that reflects your personality and taste. The available accessories are Tube, Bowl, Plate and Cone, which are easily attached to the Turtle lamps and give them a different look. Tube allows you to focus the light of our Turtle lamp, creating a more intense and cosy effect; It can also be combined with Plate to personalise the design of the luminaire and adapt it to different environments. Bowl is a round bowl that creates a soft and cosy illumination. Plate is a flat plate that projects a direct and functional light. Cone is a cone that generates a focused and elegant light. With these accessories, you can personalise your Turtle lamps and create different spaces full of design and modernity.



Color

White & Black

Power

7W

Color T.a 3000K

Optional Optical

38




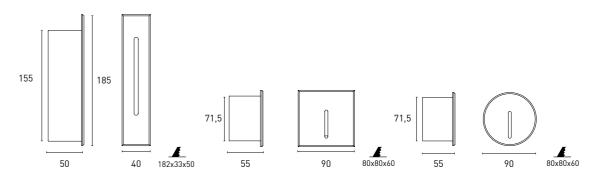




I WODDIS

Step Wall. Indoor





Discover Woddis, the new step wall collection for indoors. It is a luminaire that projects a direct and clear light. Its design is based on straight and elegant lines, and it is available in 3 models with different sizes, finishes and shapes. Its discreet relief on the wall gives it a touch of distinction and style.

Color

White

Power


3/V/

Narrow Beam

3000K


IP54




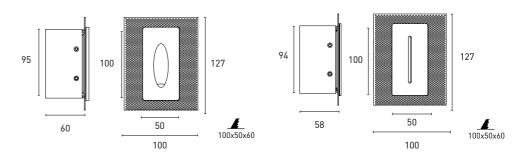


I ZARALA

Step Wall. Indoor







Zarala is an innovative proposal by JISO Iluminación to create cosy and modern atmospheres. It is a step wall with straight shapes, available in two versions. One of them projects an oval light that highlights the textures and colours of the walls, while the other emits a line of light that adds a touch of elegance and sophistication to spaces. Zarala is a model with a minimalist and functional design, ideal for illuminating corridors, terraces, staircases, ...

Color

White

Power 3W

Narrow Beam

3000K IP54

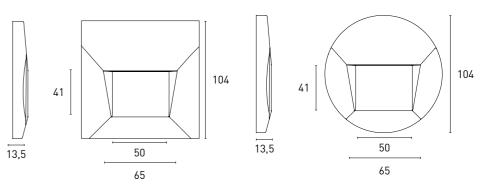




I GOOMY

Step Wall. Indoor





Goomy is a wall-mounted luminaire for wall mounting to illuminate passageways or surfaces. It is small in size and does not take up much space. Its function is to bathe the wall in light, creating a decorative yet practical effect. The wall luminaire directs the light beam downwards, allowing the path or surface to be illuminated without glare or shadows. This type of luminaire is ideal for creating cosy and safe environments in corridors, stairways, entrances or terraces.

Color

White&Black

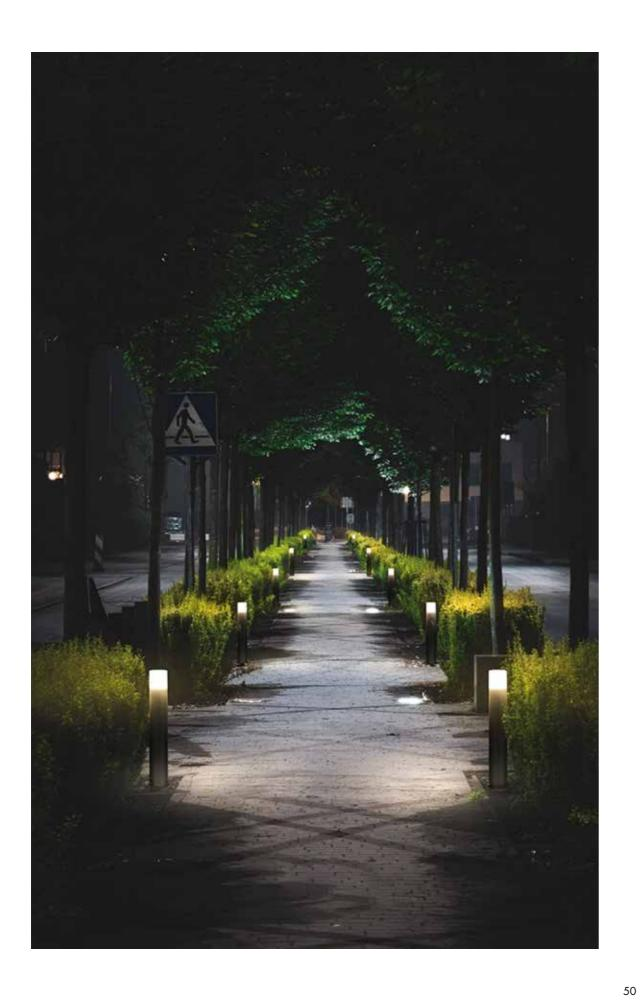
Power

3W

Color T.a

3000K





INERF

Outdoor. Bollard&Wall



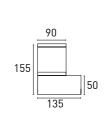
Inerf is an outdoor luminaire that is available in wall and bollard versions and combines an innovative, minimalist and cylindrical design. It is a versatile luminaire as it is available in different models and finish options. It adapts to any outdoor space, offering quality lighting and a unique style. Inerf is the perfect solution for lighting projects that seek to differentiate themselves and create distinguished atmospheres.

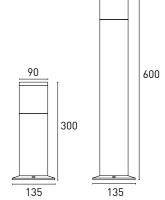
Optional Color Corten, White & Black


Waterproof Resistant IP65

Power













Mirfak is an ideal choice for creating welcoming atmospheres in outdoor spaces. These beacons are made by resistant materials. They have a 360° light output that homogeneously illuminates transit areas, such as gardens, parks, hotels or communal areas.

Optional Color Corten, White & Black

Waterproof Resistant IP65

Power

12W







IMPROVEMENT



I HAWK S

This 2024, the Hawk S, our most innovative model, features a new design. With a total black colour scheme, this luminaire combines elegance and modernity to illuminate any space in style.



I PLATE&HONEY

This year we present the Plate and Honey accessories for our Hawk model, with a sophisticated black colour. The combination of these accessories with our luminaire creates a totally different model that brings elegance and class to the luminaire as well as to the space where it is installed



I 551 Black

One of our star models is our recessed Capsule 551 collection. Its gypsum effect makes the luminaire blend in with the ceiling when it is switched on, thus blurring its boundaries. To extend its offer, we are launching the black finish, so that it can also blend in with the most daring ceilings.





I Surface Narrow

Our Narrow surface-mounted luminaires are a classic in our PRO catalogue, both in their round and square versions. This year we are launching the black finish in its two models to adapt to market trends and to be present in any lighting project that requires it.





I Heat dissipator

Linear lighting is a versatile and elegant solution for any lighting project, which is why heat sinks are a key element. Heat sinks help to maintain the optimum temperature of the luminaires and prolong their lifespan. Market trends set spaces with black and white finishes, which is why we are extending the range of finishes of our heat sink models in these two colours. In this way, we can offer our customers the luminaire with the finish that best suits





I Waterproof screen

In the PRO catalogue of our brand, we have a variety of Industrial luminaires that adapt to different needs and environments. Recently, we have incorporated 4 new models of waterproof screens without technology, which offer the possibility of placing one or two tubes according to the customer's preference. These screens are available in two sizes and are ideal for wet or dusty areas.



JISO ILUMINACIÓN, S.L.

C/ Fuente Corachán, nº 223 (P.I. La Pahilla) Apartado de Correos 116. 46370 Chiva – Valencia – Spain T.: +34 962 523 061 lightandbuilding@jiso.es

www.jisoiluminacion.com

